



PCR NMRA CLINIC

APRIL 4, 2018 - ROHNERT PARK

RICHARD BRENNAN

rbrennan@tt-west.com

The Process

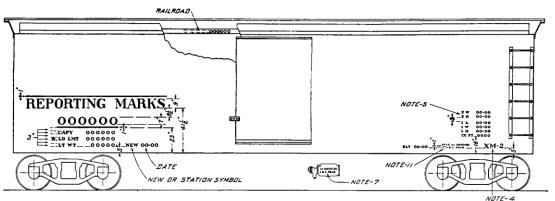


- Identify desired result:
 Prototype, freelance, renumber, etc
- Prepare Artwork (larger than needed)
- Analyze colors... and potential print order
- Re-size to scale
- Print
- (as needed) Overcoat Decal

Prototype Lettering

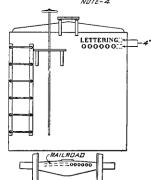


ARA



- NOTE-I: SIZES AND SPACING OF LETTERS AND FIGURES: NOTE-6: CAR NUMBER AND INITIALS TO BE STAMPED T'LETTERS MAY BE USED FOR REPORTING MARKS. ALL LETTERING AND SPACING 2"UNLESS OTHERWISE SPECIFIED.
- NOTE-2: THE REPORTING MARKS ASSIGNED BY THE ASSOCIATION OF TRANSPORTATION AND CAR ACCOUNTING OFFICERS SHOULD BE PLACED BETWEEN THE HORIZONTAL BARS. IF DESIRED THE NAME OF INITIALS OF OWNER MAY BE PLACED ABOVE THE BARS.
- NOTE-3: ARRANGEMENT OF REPORTING MARKS. CAPACITY, LOAD LIMIT, LIGHT WEIGHT AND DATE SHOULD BE MAINTAINED AS SHOWN EXCEPT THAT THE ENTIRE ARRANGEMENT MAY BE MOVED SLIGHTLY IF NECESSARY TO SUIT CONSTRUCTION OF CAR.
- NOTE-4: SYMBOL FOR CLASSIFICATION OF CAR IF USED SHALL BE APPLIED UNDER DINENSIDN MARKING IN 4" LETTERS AND FIGURES AT RIGHT ON THE SIDE OF CAR ON A LINE WITH DATE BUILT.
- NOTE-5: ON ALL BOX OR OTHER HOUSE CARS STANDING MORE THAN IZ FEET FROM TOP OF RAIL TO EAVES. THE HEIGHT AND WIDTH AT EAVES TO BE STENCILED AS SHOWN. WHERE LATITUDINAL RUNNING BOARD IS FLUSH WITH EAVES, THE HEIGHT SHOULD BE GIVEN TO TOP OF LATITUDINAL RUNNING BOARD.

- OR PAINTED ON INTERMEDIATE OR CENTER SILLS AT OPTION OF OWNER.
- NOTE -7: STENCILING TO CONFORM TO INSTRUCTIONS SHOWN IN INTERCHANGE RULE NO. 60.
- NOTE-8: IT IS RECOMMENDED THAT WHEN OWNER DESIRES INFORMATION REGARDING TRIPLE VALVE, COUPLERS, COUPLER ATTACHMENTS, BRAKE BEAMS, STEEL WHEELS, CENTRIFUGAL DIRT COLLECTOR, ETC., SHOWN ON CARS, SUCH INFORMATION BE STENCILED ON THE ENDS OF CARS IF POSSIBLE.
- NOTE-9: FACING THE B END OF CAR THE LEFT HAND SIDE OF CAR TO BE LETTERED L. THE OPPOSITE SIDE TO BE LETTERED R : THE LETTERS TO BE APPLIED NEAR SEAL PINS.
- NOTE-10: A STAR MUST BE MAINTAINED CLOSE TO LEFT END OF LOAD LINIT MARKING ON ALL CARS THAT ARE NOT CAPABLE OF CARRYING THE MAXIMUM LOAD LIMIT PERMITTED BY INTERCHANGE RULE NO. 86. THE STAR INDICATES THAT LOAD LIMIT SO MARKED MUST NOT BE CHANGED EXCEPT BY DWNER
- NOTE-II: STENCILING TO CONFORM TO INSTRUCTIONS SHOWN IN INTERCHANGE RULE NO. 66.



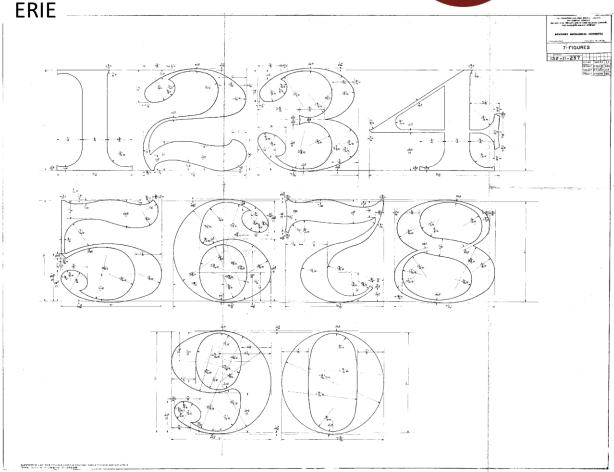


Fig. 489—Diagram Showing American Railway Association Standard Lettering and Marking of Box Cars.

Photographs!!!



XP-60ft-DPD Waffle-9 200% TT-scale

NO RUNNING BOARD - EXCESS HEIGHT CAR





Typeface vs Stencil vs Font



Typeface: A set of letters, numbers and symbols that share common design features

Railroad Stencils: Letters, numbers and symbols prepared by a draftsman in the Chief Engineer's office; and sent as paper blueprints to each railroad shop (...where the foreman handed the drawings to an apprentice... and showed him where the tin snips were???)

Font: A size, weight and style of a typeface.

POST-1984 (computer desktop publishing): A (*usually*) scalable, weight and style of a typeface, conveyed in a digital file.

"...but it's Railroad Roman!!!"



RAILROAD ROMAN & 0123456789 MQW

Railroad Roman & 012345

Cooper (Railroad) Roman & 0123456789 MQW

Times New (Railroad) Roman & 0123456789 MQW

Sources



- Railfonts
 Benn Coifmann www.railfonts.com
- Historical Societies
- TrainSim Sites
- * Google

many commercial sources... beware of spammy 'Free Font' sites & 'junk' downloads...

Consider Computer Fonts a 'starting point...'

Terminology:



- Serif
- sans-Serif (Gothic)
- Slab Serif
- Stencil









Weights:

Light Medium

Bold

demi-Bold

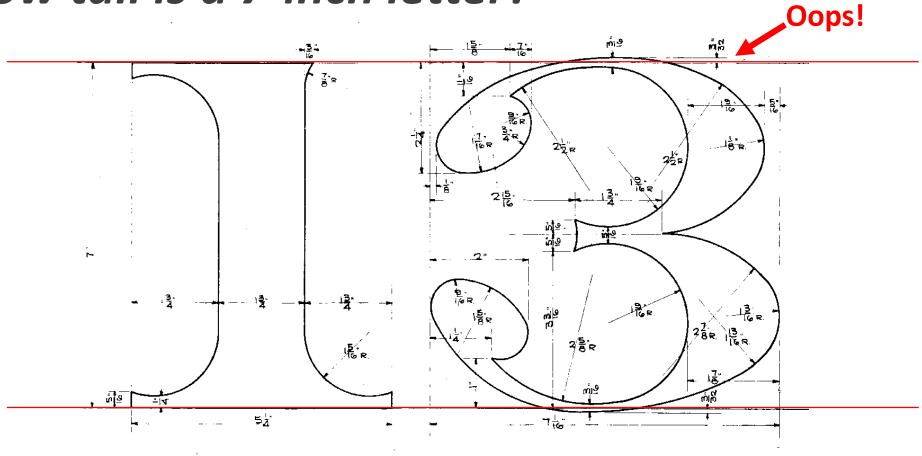
HEAVY

Narrow Condensed Regular Extended **BLACK**

Quiz #1:




"How tall is a 7-inch letter?"



Raster vs Vector




Pixel by Pixel (Raster)



Printer: Approximates raster artwork at new pixel size (e.g, 600dpi)

"The Jaggies..."

Mathematically Defined Curves (Vectors)



Printer: Converts to
Raster in Printing (e.g, 600dpi):

Cleanest edges

Manipulating Fonts

Font

Font Adyanced

Spacing: Expanded

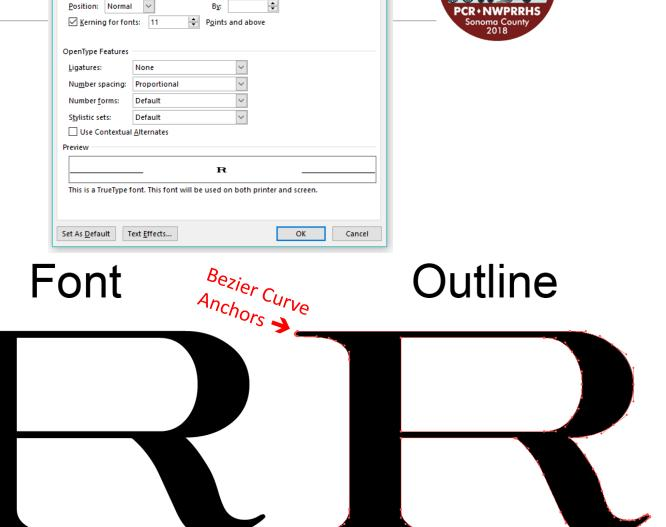
Character Spacing

Office Apps: Use the 'Font' tools in Office i.e. Word, PowerPoint...

Font Guide

Vector Art Software:

- Convert to outline
- Edit as needed



pre-Millennium? ACI labels



1) Compute Check Digit

	А	В	С	D	Е	F	G	Н
1								
2								
3						11		
4	13	Check	3		5646	513.273	5643	3
5	12	Stop						
6	11		8	512	4096			
7	10		5	256	1280			
8	9	ar Nbr	1	128	128			
9	8	<u>'a</u>	0	64	0			

2) Build ACR Bars





Print Technologies



Laser / InkJet
You own it... but no white

ALPS *used...* \$100 - \$900

■ White Laser *Europe... -* White Toner: < \$200

■ UV-LED If you have to ask...


COTS



No white toner?

Print **BLACK**...
On White Decal Paper

...trim around white COTS margins



Decal Paper



I use:

TangoPapaPaul Prestia - www.tangopapadecals.com

Others...

- Micro-Mark https://www.micromark.com/hobby-supplies/decaling
- Testors <u>www.testors.com</u>
- BEL www.DecalPaper.com

NOTE: Use correct paper for your printer: InkJet or Laser!!!

Inkjet / Laser



Inkjet:

"Spits" tiny drops of CMYK ink at the paper...

Must use specially coated (semi-absorbant) media - 'Inkjet paper'
Desktop printer typically 300dpi... sometimes 600dpi.

To prevent smearing... overcoat with **Krylon** spray or 'Future'
No white - Colors assume white background

Laser:

Thermally bonds static-charged CMYK powder to media...
Technology shared with many copy machines: 'Laser/Copy Paper'
Typically 300~600dpi... commercial printers higher
Some can also print on thin styrene
Usually no white - Colors assume white background

ALPS



ALPS Micro-Dry

Thermally transfers colors from ribbons to media Capable of printing CMYK <u>plus</u> White, Metallic, etc... Unique ability to retract paper and print multiple layers while maintaining alignment

Late 1990's technology... Win XP (no native Win 10 drivers)
PC requires Parallel port or bi-directional Parallel-USB
MAC requires SCSI
Manufacture and support discontinued by ALPS
Pibbon cartridges becoming scarce and expensive

Ribbon cartridges becoming scarce and expensive...

White Laser



Ghost-White Laser



Long-awaited white laser cartridges for some HP and other standard laser printers; Replaces Black (K) cartridge

www.ghost-white-toner.com

Single layer printing... less opaque than double layers Typical Cost: \$150 (+ EU shipping) for <1500 sheets

Black artwork prints as White...

UV-LED



UV-LED

Think of a 3D color printer... working in 2d!

UV-LED is an InkJet technology...
but uses instant UV light curing of resin ink
Can print and cure white... then overprint a 2nd color.
Commercial Quality... prints on plastic, metal, glass

Limitations:

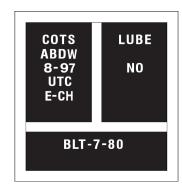
- 8ft by 10ft print size 2in thick
- 16 ink colors
- 1200dpi

Color Sequence



Is the White on top of the Black...?

Or is the Black on top of the White...?



- ALPS can do multiple color passes and maintain registration...
- UV-LED can do 2nd color over White...

Color Models



- RGB Additive: Used for electronic displays $\underline{R}ed \underline{G}reen \underline{B}lue \text{ (white = all, black = none)}$
- CMYK Subtractive: Used for print
 Cyan-Magenta-Yellow- BlacK (white usually = none)

- Pantone Color Matching System
- □ RAL EU colour matching system
- ☐ Munsell hue, value (lightness), and chroma (color purity)
- ☐ Federal Standard 595C— now Aerospace Material Specification Standard 595

Quiz #2:



CMYK "What Color is Black?"

Cyan

Magenta

Yellow

blacK

Black:

C=0

M=0

Y=0

K=100

uses toner from Black cartridge **ONLY...**

Rich Black*: C=100 M=100 Y=100 K=100

uses maximum toner from all 4 cartridges

*use with caution - RTFN...

Overspray



Overspray needed

- on InkJet decals to prevent smearing
- on ALPS decals to prevent scratching
- ☐ Clear Acrylic
 - ☐ Formerly 'Future' (Floor Finish)
- Krylon
 - ☐ Crystal Clear Gloss





DIY or Printing Service



"Buy or Lease..."

Doing non-white decals is (relatively) easy and inexpensive... (remember... you can use white decal paper...)

- Printing White requires investment;
 How many will you print? (over the life of your current printer)
 - Substantial number of <u>different</u> decals (a few of each): Consider **DIY**
 - Large number of a single road-name or style: Consider Print Service (ALPS or Screen)
 - Newer commercial choice is UV-LED


Production...

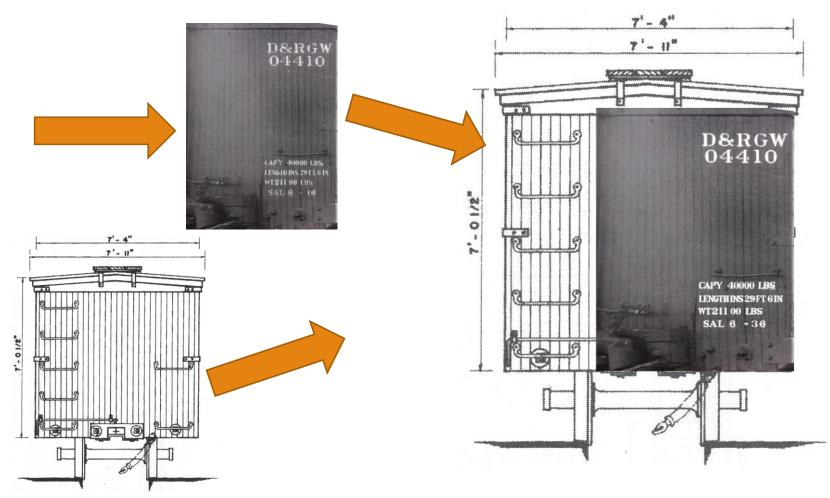


- Un-skew (straighten) prototype photo
- Resize horizontal and vertical proportions
- Type over with 'similar' font lettering
- Convert lettering to 'outlines'
- ☐ Adjust EACH letter is needed...
- Check final artwork against know diagram or measurements
- Create print file in the format you need (colors / layers)
- ☐ PRINT!!!!

D&RGW MoW









Questions?



RICHARD BRENNAN

rbrennan@tt-west.com